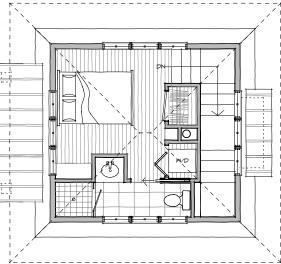
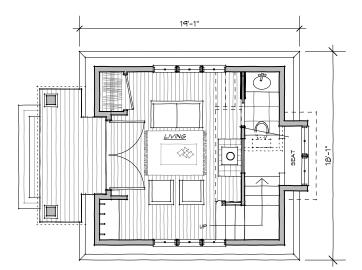


## THE ALDER TOWER

ENJOY DRAMATIC VIEWS AMONG THE TREE TOPS IN YOUR OWN TOWER. THE ALDER TOWER ACCOMMODATES DIFFERENT ACTIVITIES IN EACH FLOOR FOR A VARIETY OF EXPERIENCES WITHIN THE BUILDING. THE ALDER TOWER WOULD MAKE A PERFECT GETAWAY OR GUEST HOUSE ON ANY NUMBER OF LOT TYPES RANGING FROM A BACK YARD TO WATERFRONT EXPANSE.

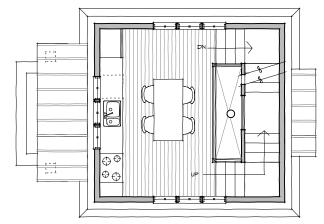
MAIN LEVEL	261 SF
UPPER LEVEL	238 SF
TOP LEVEL	254 SF
COVERED ENTRY	40 SF
BEDR <i>OO</i> MS	1
BATHR <i>OO</i> MS	1 1/2
LIVING ROOM	10'-6" × 14'-6"
DINING AREA	6'-0" × 14'-6"
KITCHEN	4'-0" × 14'-6"
BEDROOM	9'-6" × 11'-3"
CLOSET	2'-4" × 3'-5"
BATH	11'-10" × 3'-0"





MAIN FLOOR PLAN

UPPER FLOOR PLAN 2



UPPER FLOOR PLAN 1



## THE ALDER TOWER

ENJOY DRAMATIC VIEWS AMONG THE TREE TOPS IN YOUR OWN TOWER. THE ALDER TOWER ACCOMMODATES DIFFERENT ACTIVITIES IN EACH FLOOR FOR A VARIETY OF EXPERIENCES WITHIN THE BUILDING. THE ALDER TOWER WOULD MAKE A PERFECT GETAWAY OR GUEST HOUSE ON ANY NUMBER OF LOT TYPES RANGING FROM A BACK YARD TO WATERFRONT EXPANSE.

MAIN LEVEL	261 SF
UPPER LEVEL	238 SF
TOP LEVEL	254 SF
COVERED ENTRY	40 SF
BEDROOMS	1
BATHROOMS	1 1/2



BACK VIEW

